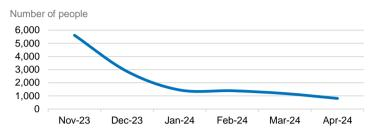


# Serbia

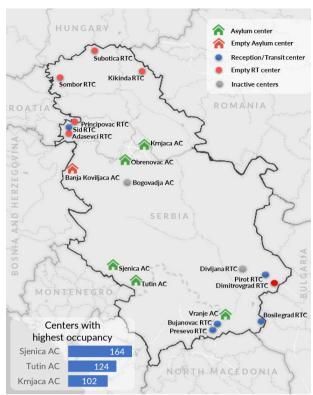
**April 2024** 

# Asylum-seekers and migrants - presence\*

### Overall presence

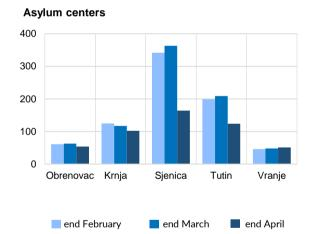


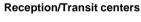
The number of new entries in government centers – April:	830
The number of new entries in government centers – March:	1,290
Total occupancy of government centers – end April:	613
Total occupancy of government centers – end March:	986
Total of unaccompanied children in centers - end April:	11
Total of unaccompanied children in centers - end March:	39

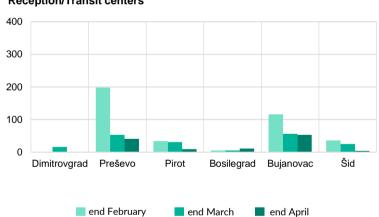


To see Site Profiles, please click on the map

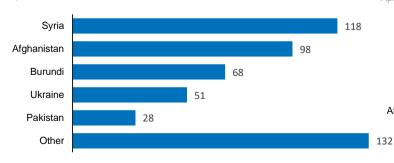
# Occupancy of Asylum and Reception/Transit Centers\*







## Presence in Asylum Centers by nationality<sup>1</sup>



#### Presence in Transit Centers by nationality Apr 2024

Syria 38 Nepal 17 Pakistan 12 Afghanistan Other

<sup>&</sup>lt;sup>1</sup> Claimed nationality as the persons on the move are undocumented

<sup>\*</sup> Government centres statistics are provided by Commissariat for Refugees and Migration - Republic of Serbia



# **Asylum and Temporary Protection\***

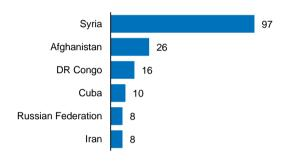
	2020	2021	2022	2023	2024 Jan-Apr	Apr 2024
Intentions to seek asylum	2,830	2,306	4,181	1,654	230	51
Applications for asylum submitted	144	174	320	196	86	21
Persons granted refugee status or subsidiary protection	29	14	30	9	1	0
Negative decisions (rejected or refused)	74	60	65	59	34	10
Suspended cases <sup>1</sup>	119	73	258	115	40	15

<sup>&</sup>lt;sup>1</sup> Persons who left asylum procedure

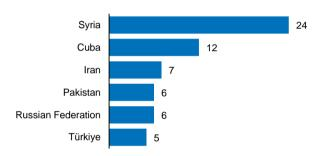
	2022	2023	2024 Jan-Apr	Apr 2024
Temporary protection (persons fleeing Ukraine)	1,115	1,145	705	612

Persons granted protection in Serbia (Refugee Status Determination) - TOTAL 248

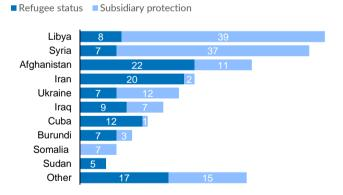
TOP 6 Asylum intentions | 2024



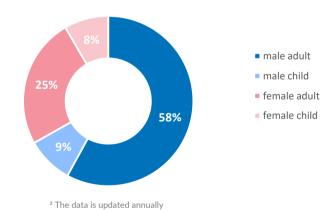
TOP 6 Asylum applications | 2024



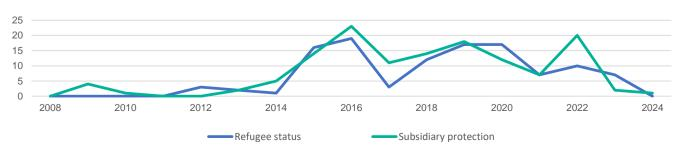
## Positive decisions by Nationality



### Positive decision by age and sex<sup>2</sup>



#### Positive decisions by year



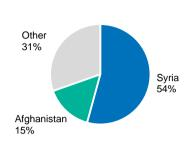
<sup>\*</sup> Asylum statistics are provided by the Ministry of Interior

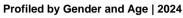


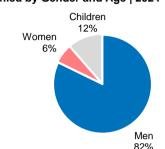
# **UNHCR** profiling of arrivals\*

**Total profiled individuals – April:**290
Total profiled individuals – 2024 (Jan-Apr): 2,138

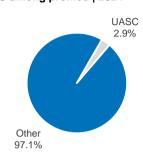
### Profiled by Nationality | 2024





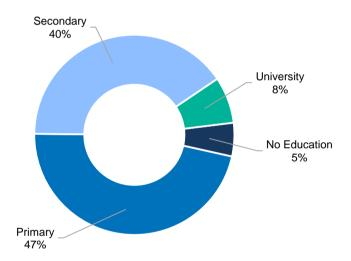


#### UASC among profiled | 2024

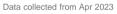


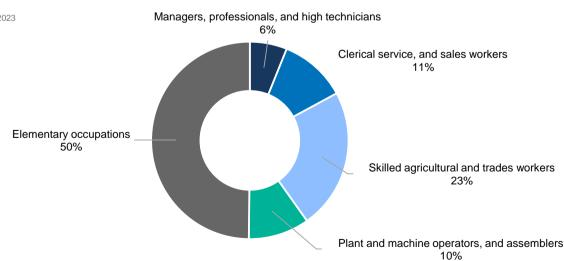
#### Level of education

Data collected from Apr 2023



# Occupations





<sup>\*</sup> Information based on findings of UNHCR staff and partners