Mediterranean Sea



as of 31 October 2024

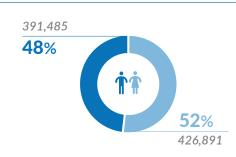


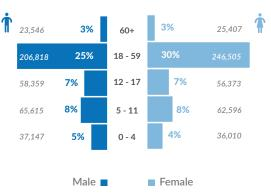






Age & gender of registered population





0 JORDAN Giza 1,262 LIBYA 376 148 SAUDI Minya ARABIA 929 15 736 Qena Red Sea 205 873 Kafr El-Shikh Damietta 10.501 จกล 259 0 4.604 72,647 Gharbia Sharkia 1,708 1,590 22,497 Country Office 9.782 Field Office 0 5,004 Kalyobia 1,159 UNHCR Presence 0 27,330 Capital Governorate Border **SUDAN** International Boundaries 3.650 Registered Population

Persons with specific needs*



Individuals who may face particular vulnerabilities and barriers to access services and protection, due to factors such as age, disability, health conditions, or other vulnerabilities For more information please click on the link here

Population by nationality



537,882 Sudanese



148,938

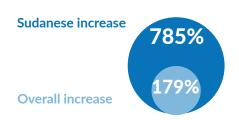


131.556 Other Nationalities

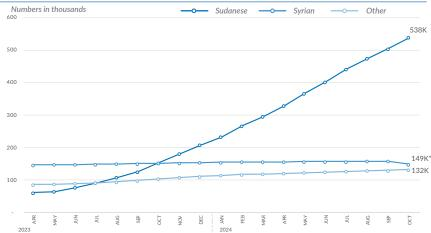
818K

Population growth

Percentage growth in Sudanese refugee numbers versus all nationalities between 31 March 2023 (pre Sudan crisis) and 31 October 2024.



Trend of population by nationality



d by 9.468 in October 2024 as UNHCR resum

UNHCR is grateful for the contributions from its donors





















Private donors of Australia, Germany,