as 31 August 2024



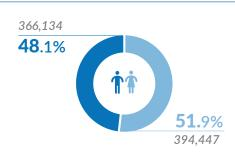


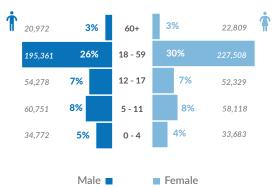






# Age & gender of registered population





#### Mediterranean Sea JORDAN con 53 1,215 LIBYA 359 Beni Sue 159 441 SAUDI ARABIA 864 New Valley 13 311 Qena Red Sea 194 683 Kafr El-Shikh 10,919 909 Aswa 4,894 66,720 0 Sharkia 1,592 20,900 Country Office 8.010 Field Office 4,318 Kalyobia 1,184 UNHCR Presence 0 28,002 Capital Governorate Border **SUDAN** 3,575 Registered Population

# Persons with specific needs\*



Individuals who may face particular vulnerabilities and barriers to access services and protection, due to factors such as age, disability, health conditions, or other vulnerabilities For more information please click on the link here

## Population by nationality

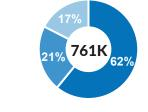


473,881



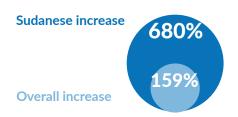
157,806

128.894 Other Nationalities

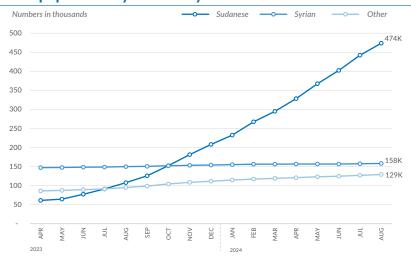


## **Population growth**

Percentage growth in Sudanese refugee numbers versus all nationalities between 31 March 2023 (pre Sudan crisis) and 31 August 2024.



#### Trend of population by nationality



#### UNHCR is grateful for the contributions from its donors





















Italy, Japan, the Republic of Korea,