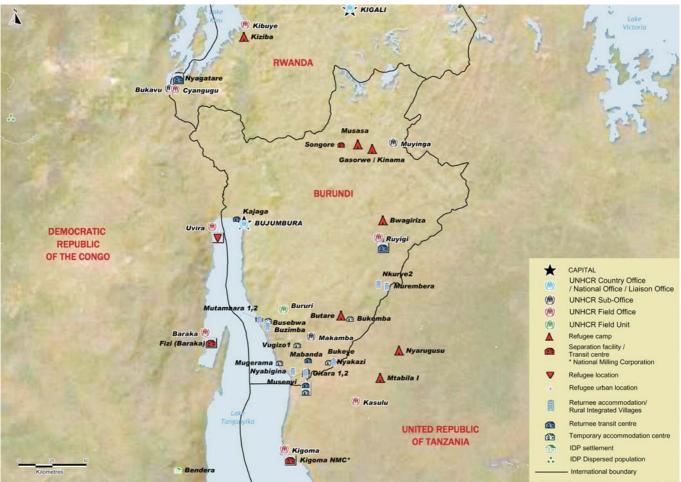
# BURUNDI



# Working environment

### • The context

Despite expectations of improvements, the political situation in Burundi has remained tense, and the population has continued to suffer from armed attacks. Human rights organizations and the media have reported arbitrary arrests, torture and extra-judicial killings. The tense security environment does not help an economy ravaged by high inflation and frequent scarcities of imported commodities.

The scale of organized repatriation of Burundian refugees from neighbouring countries has not matched expectations for 2010-2011. The number of Congolese refugees hosted in Burundi has remained stable, with new arrivals balancing departures for voluntary repatriation, following the 2009 Tripartite Agreement between Burundi, UNHCR and the Democratic Republic of the Congo (DRC).

Burundi is a party to the 1951 Refugee Convention and its 1967 Protocol, as well as the 1969 OAU Convention governing the Specific Aspects of Refugee Problems in Africa. The Government of Burundi has also indicated its readiness to sign the 1961 Convention on the Reduction of Statelessness before the end of 2011. This will help UNHCR to tackle the issue of some 1,500 people of Omani origin who are at risk of statelessness.

There are some 150,000 internally displaced persons (IDPs) living in settlements in Burundi. UNHCR has been supporting the Government in starting a profiling exercise in 2011 that

TYPE OF	ORIGIN	JAN 2012		DEC 2012 - JAN 2013		DEC 2013	
POPULATION		TOTAL IN COUNTRY	OF WHOM ASSISTED BY UNHCR	TOTAL IN COUNTRY	OF WHOM ASSISTED BY UNHCR	TOTAL IN COUNTRY	OF WHOM ASSISTED BY UNHCR
Refugees	DRC	29,900	29,900	33,400	33,400	36,000	36,000
	Rwanda	400	400	250	250	250	250
Asylum-seekers	DRC	8,400	8,400	4,700	4,700	1,650	1,650
	Rwanda	400	400	100	100	50	50
Returnees (refugees)	Burundi	31,000	31,000	20,000	20,000	3,000	3,000
IDPs	Burundi	157,170	157,170	-	-	-	-
Total		227,270	227,270	58,450	58,450	40,950	40,950

# **Planning figures for Burundi**

should lead to the establishment of an action plan towards durable solutions in 2012.

### • The needs

An estimated 30,300 refugees and 8,000 asylum-seekers in Burundi will be in need of assistance in 2012. Assistance will also be required by some 20,000 Burundian refugees expected to return home, mainly from the United Republic of Tanzania and from the DRC. The planned closure at the end of 2011 of Mtabila Camp in Tanzania, host to some 37,000 Burundian refugees, might also result in the return of most of the camp residents, and have a significant impact on the scale of reintegration activities planned for 2012-2013.

Reintegration activities are therefore being planned for some 38,500 Burundian returnees in 2012. The most vulnerable returnees are those who have no access to land. Needs arising from land disputes will be addressed in close collaboration with local implementing partners and the *Commission Nationale des Terres et autres Biens* (CNTB), the Government's land commission. Most displaced persons face problems similar to those of all Burundians: food insecurity, lack of access to basic services, crime and banditry.

# Strategy and activities

UNHCR will protect and assist some 30,300 refugees and 8,800 asylum-seekers in camps and in urban areas. It will respond to basic needs, take measures to prevent sexual and gender-based violence, reinforce the self-sufficiency of refugees and help the

Government to improve registration procedures. UNHCR will also implement its policy on urban refugees. Programmes promoting sustainable repatriation, reintegration and resettlement will also receive priority. If necessary, a fourth camp will be established in 2012 to ensure the proper care of some 3,000 newly arrived refugees.

Although the departure rate of Congolese refugees staying in camps and in urban areas in Burundi has remained low since the beginning of the repatriation operation in October 2010, UNHCR plans to support the voluntary return of some 3,000 of them in 2012. The political situation in the DRC and the prevailing security situation will play a decisive role in decisions to return. UNHCR will aim to facilitate the resettlement of some 350 refugees in 2012 and a further 400 in 2013, on medical and protection grounds.

In 2012, UNHCR is planning to assist the voluntary repatriation of some 20,000 Burundians from other countries in the region, mainly Tanzania (15,000) and the DRC (5,000). Transport and standard assistance, such as cash grants, food, non-food items (NFIs), health care and school kits will be provided upon return.

UNHCR will also support the reintegration of about 38,500 returnees, including those repatriated in 2010 and 2011, who may not yet have been assisted. Legal aid will be given to returnees facing land and property disputes. Access to land remains the most sensitive issue with regard to the reintegration of returnees, and UNHCR will continue to advocate for and support the peaceful resolution of land conflicts. Donors, other UN agencies and NGOs will be encouraged to include these returnees in their development plans, allowing UNHCR to

# Main objectives and targets for 2012

### Fair protection processes and documentation

- The quality of registration and profiling is improved or maintained.
  - Some 7,000 applications for refugee status determination are processed through support to the national framework on refugees and asylum-seekers.
  - Access to documentation is guaranteed for returnees 16 years and above and refugees 14 years and above.

### Security from violence and exploitation

- The risk of sexual and gender-based violence is reduced and the quality of the response to it is improved.
  - Some 30,300 refugees (including 20,000 camp refugees) are protected and provided with access to programmes on the prevention of, and response to, sexual violence.

### Basic needs and essential services

- Shelter and infrastructure are established, improved and maintained.
  - All households live in adequate dwellings.
  - Around 3,500 shelters are constructed for some 17,500 beneficiaries.
  - Reintegration is facilitated (including through access to land) for some 38,500 beneficiaries.


- The health status of the population is improved.
  - The under-five mortality rate does not exceed six per 1,000 people per month.
  - Around 30,300 refugees and 20,000 returnees are provided with basic health care (including assistance for people living with HIV and AIDS).
- The population has optimal access to education.
  - Some 6,700 and 2,900 refugee children are provided access to primary and secondary education, respectively.
- The supply of potable water is increased or maintained.
  - Better access to water is provided to around 20,000 refugees in the camps and the target of 20 litres per person per day for Musasa and Garsorwe camps is reached.

### **Durable solutions**

- The potential for voluntary return is realized.
  - Some 20,000 Burundian refugees from the DRC, Tanzania and Uganda repatriate voluntarily.
  - Some 3,000 Congolese refugees in Burundi repatriate voluntarily to the DRC.
- The potential for resettlement is realized.
  - Some 350 refugees are resettled in third countries in 2012 and another 400 in 2013.

### **UNHCR's presence in 2012**

Number of offices	5	
Total staff	152	
International staff	25	
National staff	108	
JPO staff	1	
UNVs	12	
Others	6	



implement an exit strategy in 2012. In view of the difficulty in securing land for returnees, UNHCR is proposing to distribute construction kits provided the Government identifies and allocates land to the returnees. The integrated approach adopted in the past in the construction of integrated rural villages (also known as peace villages) is becoming more and more challenging due to the limited resources.

Some 1,500 people who arrived in Burundi from Oman in the 1970s have been found to be at risk of statelessness. In 2012, UNHCR will continue to work with the Government on establishing a strong legal framework to facilitate a profiling exercise, in order to define durable solutions for these people.

On the basis of the profiling exercise of the IDP population conducted in 2011, UNHCR will support the Burundian Government as it implements a plan to find durable solutions for some 150,000 people estimated to be internally displaced. UNHCR will also work with the Government on a national strategy for the socio-economic reintegration of people harmed by conflicts.

### Constraints

The difficult economic and socio-political situation prevailing in the country, along with the precarious security environment, also impedes strengthened protection monitoring.

Burundi is in a post-conflict situation, characterized by a progressive withdrawal of NGOs and humanitarian actors. The Norwegian Refugee Council, UNHCR's main implementing partner for camp management, will withdraw from Burundi at the end of 2011. Finding alternative arrangements will be a further challenge for UNHCR.

# Organization and implementation

### • Coordination

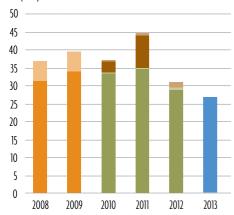
UNHCR and other UN Agencies in Burundi work within a unified framework for the planning of activities and the security and safety of staff. UNHCR will continue assuming the lead of the Protection Sector Cluster, jointly with the Human Rights Office of the UN Office in Burundi (BNUB). UNHCR also works in close coordination with the Government and national coordination bodies concerned with return, reintegration and IDP activities.

### Financial information

UNHCR's budget for 2012 in Burundi totals USD 30.8 million, representing a reduction of about 30 per cent per cent from the 2011 budget of USD 44.5 million. The decrease primarily reflects the reduction in the number of returnees assisted. However, the budget includes some requirements that could result from the closure of the Mtabila Camp in Tanzania hosting more than 37,000 Burundian refugees, as well as new voluntary repatriation from and to the DRC and other countries, and also reintegration activities for returnees.

# UNHCR's budget in Burundi 2008 – 2013

Millions (USD)





# 2012 UNHCR Budget in Burundi (USD)

InstrumentsImage: Constraint of the const	BUDGET BREAKDOWN	REFUGEE PROGRAMME PILLAR 1	STATELESS PROGRAMME PILLAR 2	REINTEGRATION PROJECTS PILLAR 3	IDP PROJECTS PILLAR 4	TOTAL			
instruments066,17706668,177Law and policy0209,85800209,858National administrative framework220,86000146,174Subtotal367,034296,03700146,174Subtotal367,034296,03700663,07Fair protection processes and documentation131,67900133,673Registration and profiling278,674000213,674Refugee status determination213,674000213,674Individual documentation096,17900096,175Civil registration and civil status documentation79,83300097,833Subtotal1,088,905209,85800012,98,763Security from violence and exploite1333,08000013,33,080Protection from crime27,98,370002,279,847Subtotal2,279,8470002,279,847Subtotal2,240,2770002,240,277Refuces and essential services1333,0800002,340,277Subtotal2,240,2770002,340,277Refuces and essential services133,0800002,340,277Subtotal2,340,27700002,340,277Refuce and infrastructure3,754,720<	Favourable protection environment	Favourable protection environment							
National administrative framework220,8600020,860Access to legal assistance146,174000146,174Subtotal367,034296,03700663,007Fair protection processes and documentation113,67900663,007Fair protection processes and documentation113,674000133,674Registration and profiling278,674000278,674Refugee status determination131,67400061,792Civil registration and civil status documentation516,720000516,720Family re-unification79,83700079,833Subtotal1,088,905209,85800279,833Subtotal1,088,905209,85800279,833Subtotal1,333,080002279,847Security from violence and exploitewort1,333,080002,279,847Subtotal2,279,847002,279,847Baic needs and essential services1333,080002,340,277Reproductive health and HIV services495,5110002,340,277Reproductive health and HIV services250,5110002,340,277Subtotal2,3540,2770002,355,515Sod scurity121,8370002,355,515Subtotal2,555,511 <td></td> <td>0</td> <td>86,179</td> <td>0</td> <td>0</td> <td>86,179</td>		0	86,179	0	0	86,179			
framework220,800000220,800Access to legal assistance146,174000146,174Subtotal367,034296,03700663,07Fair protection processes and documentation113,67900113,673Registration and profiling278,674000278,674Refuge status determination213,674000213,674Individual documentation096,1790096,179Civil registration and civil status documentation79,83700097,833Subtotal1088,905209,85800129,876Family re-unification79,837000129,837Subtotal1088,905209,85800279,833Prevention of and response to SGBV1,333,080000133,080Subtotal2,279,8470002,279,847Bait needs and essential services1333,0800002,279,847Regroductive health and HIV services for people with services for people with services for people with services for people with 	Law and policy	0	209,858	0	0	209,858			
Subtotal367,034296,03700683,07Fair protection processes and documentation138,6790138,6790138,679Registration and profiling278,674000278,674Refuges status determination213,674000233,674Individual documentation096,1790096,179Civil registration and civil status documentation516,7200096,179Subtotal1,088,905209,8580096,179Subtotal1,088,905209,8580096,179Subtotal1,088,905209,8580096,179Subtotal1,088,905209,8580096,179Subtotal1,088,905209,8580097,833Subtotal1,088,905209,8580097,833Subtotal1,088,905209,858001,298,763Subtotal2,799,8370002,279,847Prevention of and response to SGBV1,333,0800002,2279,847Subtotal2,279,8470002,240,277Reproductive health and HIV services495,5110002,340,275Nutrition285,5110002,555,515Sol security121,8370002,555,515Shelter and infrastructure3,754,7200006,555		220,860	0	0	0	220,860			
Fair protection processes and documentationIdentification of statelessness0113,67900113,678Registration and profiling278,674000278,674Refugee status determination213,674000213,674Individual documentation096,1790096,179Civil registration and civil status documentation516,7200096,179Civil registration and civil status documentation79,83700097,837Subtotal1,088,905209,85800079,837Subtotal1,088,905209,85800079,837Subtotal1,088,905209,8580001,298,763Security from violence and exploitt1333,0800002,79,847Prevention of and response to SGBV1,333,080000666,930Subtotal2,279,8470002,240,277Regroductive health and HIV services495,5110002,855,511Nutrition285,5110002,855,515Sold scurity121,8370002,855,515Shitation and hygiene3,754,720000665,555Shitation and hygiene3,754,7200003,754,720Basic domestic and hygiene3,754,72000093,835Shitatio	Access to legal assistance	146,174	0	0	0	146,174			
Identification of statelessness0113,67900113,673Registration and profiling278,674000278,674Refuges status determination213,674000213,674Individual documentation096,1790096,179Civil registration and civil status documentation516,72000096,179Family re-unification79,83700079,837Subtotal1,088,905209,858001,298,763Security from violence and exploitation1,333,080000279,837Prevention of and response to SGBV1,333,08000002,279,847Protection of children666,9300002,340,277Regroductive health and HIV services495,5110002,85,517Nutrition285,5110002,85,517Food security121,8370002,85,517Saitation and hygiene865,5170003,754,720Shelter and infrastructure3,754,7200003,754,720Basic domestic and hygiene931,8370003,754,720Shelter and infrastructure3,754,7200003,754,720Basic domestic and hygiene18,87,2310003,754,720Shelter and infrastructure3,754,72000 <t< td=""><td>Subtotal</td><td>367,034</td><td>296,037</td><td>0</td><td>0</td><td>663,071</td></t<>	Subtotal	367,034	296,037	0	0	663,071			
Registration and profiling Refugee status determination $278,674$ 00278,674Refugee status determination $213,674$ 00 $213,674$ Individual documentation0 $96,179$ 00 $96,179$ Civil registration and civil status documentation $516,720$ 000 $96,179$ Family re-unification $79,837$ 000 $79,837$ Subtotal1,088,905209,858001,298,763Security from violence and exploitation $79,837$ 000 $79,837$ Protection from crime $279,837$ 000279,837Prevention of and response to SGBV $1,333,080$ 000 $22,79,847$ Subtotal $2,279,847$ 000 $23,40,277$ Reproductive health and HIV services $495,511$ 000 $285,517$ Nutrition285,511000 $285,517$ Nutrition285,511000 $285,517$ Saitation and hygiene $865,517$ 000 $3,754,720$ Basic domestic and hygiene $3,754,720$ 00 $3,754,720$ Basic domestic and hygiene $391,837$ 00 $3,754,720$ Services for people with specific needs $297,674$ 00 $297,674$ Education $1,827,231$ 000 $287,724$	Fair protection processes and docu	mentation							
Refugee status determination 213,674 0 0 213,675   Individual documentation 0 96,179 0 0 96,179   Civil registration and civil status documentation 516,720 0 0 0 96,179   Family re-unification 79,837 0 0 0 79,837   Subtotal 1,088,905 209,858 0 0 1,228,763   Subtotal 1,088,905 209,858 0 0 1,228,763   Subtotal 1,088,905 209,858 0 0 279,833   Protection from crime 279,837 0 0 0 279,833   Prevention of and response to SGBV 1,333,080 0 0 0 2,279,847   Subtotal 2,279,847 0 0 0 2,279,847   Basic needs and essential services 1 2,340,277 0 0 0 2,340,277   Nutrition 285,511 0 0 0 2,855,515 0 0	Identification of statelessness	0	113,679	0	0	113,679			
Individual documentation096,1790096,179Civil registration and civil status documentation516,72000516,720Family re-unification79,83700079,833Subtotal1,088,905209,858001,298,763Subtotal1,088,905209,8580079,833Prevention from crime279,837000279,833Prevention of and response to SGBV1,333,080000666,930Protection of children666,930000666,930Subtotal2,279,847000666,930Subtotal2,340,2770002,340,277Reproductive health and HIV services495,511000285,517Nutrition285,511000285,517Food security121,837000285,515Sanitation and hygiene865,511000865,515Shelter and infrastructure3,754,7200003,754,720Basic domestic and hygiene items931,837000297,674Education1,827,231000297,674	Registration and profiling	278,674	0	0	0	278,674			
Civil registration and civil status documentation 516,720 0 0 0 516,720   Family re-unification 79,837 0 0 0 79,837   Subtotal 1,088,905 209,858 0 0 79,837   Subtotal 1,088,905 209,858 0 0 79,837   Security from violence and exploits 279,837 0 0 0 279,837   Prevention of and response to SGBV 1,333,080 0 0 0 666,930   Subtotal 2,279,847 0 0 0 666,930   Subtotal 2,340,277 0 0 0 2,340,277   Basic needs and essential services 1 495,511 0 0 285,517   Nutrition 285,517 0 0 0 285,517   Food security 121,837 0 0 285,517   Sanitation and hygiene 865,511 0 0 3,754,720   Basic domestic and hygiene 931,837	Refugee status determination	213,674	0	0	0	213,674			
status documentation316/20000316/20Family re-unification79,83700079,837Subtotal1,088,905209,858001,298,763Security from violence and exploitector1,333,08000279,837Prevention of and response to GGBV1,333,080000279,837Prevention of children666,930000666,930Subtotal2,279,847000666,930Subtotal2,340,2770002,340,277Reproductive health and HIV services495,511000285,517Food security121,837000285,517Sanitation and hygiene865,511000865,517Shelter and infrastructure3,754,7200003,754,720Basic domestic and hygiene iterns297,674000931,837Services for people with specific needs1,827,231000297,674Education1,827,2310003,754,720003,754,720	Individual documentation	0	96,179	0	0	96,179			
Suboral1,088,905209,858001,086,763Security from violence and exploit279,83700279,837Protection from crime279,837000279,837Prevention of and response to SGBV1,333,0800001,333,080Protection of children666,930000666,930Subtotal2,279,8470002,279,847Basic needs and essential services99999Health2,340,2770002,340,277Reproductive health and HIV services495,5110002,85,511Nutrition285,5510002,85,511Food security121,8370002,55,511Shelter and infrastructure3,754,720003,754,720Basic domestic and hygiene83,5310003,754,720Basic domestic and hygiene931,8370002,97,674Education1,827,2310002,97,674		516,720	0	0	0	516,720			
Security from violence and exploitationProtection from crime279,83700279,837Prevention of and response to SGBV1,333,0800001,333,080Protection of children666,930000666,930Subtotal2,279,8470002,279,847Basic needs and essential services12,340,2770002,340,277Health2,340,2770002,85,511002,85,511Nutrition285,5110002,85,511002,85,511Food security121,8370002,55,5153,754,720Sanitation and hygiene865,5110003,754,720Basic domestic and hygiene931,8370002,97,674Education1,827,2310002,97,674	Family re-unification	79,837	0	0	0	79,837			
Protection from crime279,837000279,837Prevention of and response to SGBV1,333,0800001,333,0801,333,080Protection of children666,930000666,930Subtotal2,279,8470002,279,847Basic needs and essential services70002,340,277Health2,340,2770002,340,277Reproductive health and HIV services495,5110002,855,517Food security121,8370002,855,517Sanitation and hygiene865,511000865,517Shelter and infrastructure3,754,7200003,754,720Basic domestic and hygiene items931,8370002,97,674Basic domestic and hygiene specific needs1,827,2310002,97,674Education1,827,2310002,97,674	Subtotal	1,088,905	209,858	0	0	1,298,763			
Prevention of and response to SGBV 1,333,080 0 0 0 1,333,080   Protection of children 666,930 0 0 0 666,930 0 0 0 2,279,847   Basic needs and essential services 2,2479,847 0 0 0 2,279,847   Basic needs and essential services 2,340,277 0 0 0 2,340,277   Reproductive health and HIV services 2,340,277 0 0 0 2,85,517   Nutrition 285,511 0 0 0 2,85,517   Food security 121,837 0 0 0 2,85,517   Sanitation and hygiene 865,511 0 0 0 3,55,517   Shelter and infrastructure 3,754,720 0 0 3,55,517   Shelter and infrastructure 3,754,720 0 0 3,55,517   Shelter and infrastructure 3,754,720 0 0 3,55,677   Services for people with specific needs 297,674 0 0	Security from violence and exploitation								
SGBVII,333,0800001,333,080Protection of children666,930000666,930Subtotal2,279,8470002,279,847Basic needs and essential services99999Health2,340,2770002,340,277Reproductive health and HIV services495,511000285,511Nutrition285,511000285,511Food security121,837000205,511Sanitation and hygiene865,5110003,754,720Basic domestic and hygiene931,837000931,837Services for people with specific needs297,674000297,674Heucation1,827,2310001,827,231000Services for people with specific needs1,827,2310001,827,2310002,276,74Heucation1,827,23100001,827,2310001,827,2310001,827,2310001,827,2310001,827,2310001,827,2310001,827,2310001,827,2310001,827,2310001,827,2310001,827,2310001,827,231<	Protection from crime	279,837	0	0	0	279,837			
Subtotal2,279,847002,279,847Basic needs and essential services2,340,2770002,340,277Health2,340,2770002,340,277Reproductive health and HIV services495,5110002,855,517Nutrition285,5110002,855,517Food security121,8370002,855,517Sanitation and hygiene865,5110008,655,517Shelter and infrastructure3,754,7200003,754,720Basic domestic and hygiene931,837000931,837Services for people with people297,6740002,97,674Budation1,827,2310001,827,2310001,827,231		1,333,080	0	0	0	1,333,080			
Basic needs and essential servicesHealth2,340,2770002,340,277Reproductive health and HIV services495,511000495,51Nutrition285,511000285,51Food security121,837000121,837Water505,511000865,51Sanitation and hygiene865,511000865,51Shelter and infrastructure3,754,7200003,754,720Basic domestic and hygiene items931,837000297,674Services for people with specific needs1,827,2310001,827,231	Protection of children	666,930	0	0	0	666,930			
Health 2,340,277 0 0 0 2,340,277   Reproductive health and HIV services 495,511 0 0 0 495,517   Nutrition 285,511 0 0 0 285,517   Food security 121,837 0 0 0 212,837   Water 505,511 0 0 0 505,517   Sanitation and hygiene 865,511 0 0 0 865,517   Shelter and infrastructure 3,754,720 0 0 0 3,754,720   Basic domestic and hygiene items 931,837 0 0 0 931,837   Services for people with specific needs 1,827,231 0 0 0 1,827,233	Subtotal	2,279,847	0	0	0	2,279,847			
Reproductive health and HIV services A95,511 O O A95,515   Nutrition 285,511 O O O 285,515   Food security 121,837 O O O 285,515   Water 505,511 O O O 285,515   Sanitation and hygiene 865,511 O O 0 365,515   Shelter and infrastructure 3,754,720 O O 0 37,54,720   Basic domestic and hygiene 931,837 O O O 931,837   Services for people with specific needs 297,674 O O O 297,674   Education 1,827,231 O O O 1,827,233 O O O 1,827,233	Basic needs and essential services								
services 445,511 0 0 0 495,51   Nutrition 285,511 0 0 285,51   Food security 121,837 0 0 285,51   Water 505,511 0 0 0 285,51   Sanitation and hygiene 865,511 0 0 0 865,51   Shelter and infrastructure 3,754,720 0 0 0 3,754,720   Basic domestic and hygiene items 931,837 0 0 0 931,837   Services for people with specific needs 297,674 0 0 0 297,674   Education 1,827,231 0 0 0 1,827,231	Health	2,340,277	0	0	0	2,340,277			
Food security 121,837 0 0 0 121,837   Water 505,511 0 0 0 505,511   Sanitation and hygiene 865,511 0 0 0 865,511   Shelter and infrastructure 3,754,720 0 0 0 3,754,720   Basic domestic and hygiene items 931,837 0 0 0 931,837   Services for people with specific needs 297,674 0 0 0 297,674   Education 1,827,231 0 0 0 1,827,233 0 0 1,827,233		495,511	0	0	0	495,511			
Water 505,511 0 0 0 505,511   Sanitation and hygiene 865,511 0 0 0 865,511   Shelter and infrastructure 3,754,720 0 0 0 3,754,720   Basic domestic and hygiene items 931,837 0 0 0 931,837   Services for people with specific needs 1,827,231 0 0 0 1,827,231	Nutrition	285,511	0	0	0	285,511			
Sanitation and hygiene865,511000865,511Shelter and infrastructure3,754,7200003,754,720Basic domestic and hygiene items931,837000931,837Services for people with specific needs297,674000297,674Education1,827,2310001,827,233	Food security	121,837	0	0	0	121,837			
Shelter and infrastructure3,754,7200003,754,720Basic domestic and hygiene items931,837000931,837Services for people with specific needs297,674000297,674Education1,827,2310001,827,233	Water	505,511	0	0	0	505,511			
Basic domestic and hygiene items931,837000931,837Services for people with specific needs297,674000297,674Education1,827,2310001,827,233	Sanitation and hygiene	865,511	0	0	0	865,511			
items 951,857 0 0 0 0 951,857   Services for people with specific needs 297,674 0 0 0 297,674   Education 1,827,231 0 0 0 1,827,233	Shelter and infrastructure	3,754,720	0	0	0	3,754,720			
specific needs 257,674 0 0 0 0 297,674   Education 1,827,231 0 0 0 1,827,233		931,837	0	0	0	931,837			
		297,674	0	0	0	297,674			
Subtotal 11,425,619 0 0 0 11,425,619	Education	1,827,231	0	0	0	1,827,231			
	Subtotal	11,425,619	0	0	0	11,425,619			

## PARTNERS

### **Implementing partners**

#### **Government agencies**

Office national pour la protection des réfugiés et apatrides Commission nationale des terres et autres biens Ministère de la solidarité nationale, des droits de la personne humaine et du genre Ministère de l'intérieur et de la sécurité publique

### NGOs

Africa Humanitarian Action Conseil pour l'éducation et le développement Fédération Handicap International International Rescue Committee Refugee Education Trust African Centre for Constructive Resolution of Conflicts Conseil pour l'éducation et le développement Caritas Fédération nationale des coopératives d'épargne Ligue Iteka

### Others

Deutsche Gesellschaft für Internationale Zusammenarbeit UNV

### **Operational partners**

### Others BNUB FAO IOM UNAIDS UNDP UNICEF WFP WHO

BUDGET BREAKDOWN	REFUGEE PROGRAMME PILLAR 1	STATELESS PROGRAMME PILLAR 2	REINTEGRATION PROJECTS PILLAR 3	IDP PROJECTS PILLAR 4	TOTAL		
Community empowerment and self-reliance							
Community mobilization	345,674	0	0	0	345,674		
Natural resources and shared environment	141,837	0	0	0	141,837		
Self-reliance and livelihoods	920,511	0	0	0	920,511		
Subtotal	1,408,022	0	0	0	1,408,022		
Durable solutions							
Comprehensive solutions strategy	0	0	0	808,044	808,044		
Voluntary return	3,905,696	0	0	0	3,905,696		
Reintegration	1,506,570	0	0	0	1,506,570		
Integration	139,837	0	0	0	139,837		
Resettlement	228,674	0	0	0	228,674		
Subtotal	5,780,777	0	0	808,044	6,588,821		
Leadership, coordination and partn	erships						
Camp management and coordination	403,674	0	0	0	403,674		
Donor relations	225,511	0	0	0	225,511		
Subtotal	629,185	0	0	0	629,185		
Logistics and operations support	Logistics and operations support						
Logistics and supply	4,553,127	0	0	0	4,553,127		
Operations management, coordination and support	1,320,464	157,358	0	455,363	1,933,185		
Subtotal	5,873,591	157,358	0	455,363	6,486,312		
Total	28,852,979	663,253	0	1,263,407	30,779,639		
2011 Revised budget	34,439,704	285,362	9,180,489	640,016	44,545,571		